monty[™] **FA 1000**

FULLY AUTOMATIC
HIGH-PERFORMANCE
TIRE CHANGER







INNOVATIVE DESIGN

- Wheel lift designed to handle larger wheel and tire assemblies. Tire diameter measured during wheel lifting
- Automatic laser scanning of the wheel's edge using Smart Vision wheel and tire profiling
- Assures removal of the most difficult beads without harm to the bead or wheel
- Automatic positioning of rim edge to the bead breaker disc assures bead breaking without harm to the tire sidewall or the wheel

SAFE, CONSISTENT OPERATION

- Wheel position is automatically determined by the ATC 1000 to speed removal
- Automatic scanning combined with precision controls assures consistent bead breaking and tire removal for all tire types
- Automatic design improves profitability with high customer satisfaction
- Remove and remount the tire to the wheel without the possibility of wheel damage





Requires less operator intervention and no tool-to-wheel contact to break beads, mount or demount tires

Uses Smart Vision wheel and tire profiling to automatically identify the wheel's edge and relies on computer-controlled, robotic bead removal tools, delivering unparalleled accuracy and providing Do No Harm performance.




Intelligent Wheel Lift



Center-Post Hydraulic Clamping



Ergonomic Bead Breaker



Bead Push

CENTER-POST HYDRAULIC CLAMP

Center wheel clamping provides easy and precise wheel mounting while avoiding damage. Precise centering prevents rim edge contact with the mounting tool

SMART VISION WHEEL AND TIRE PROFILING

Assures precise tire removal and installation using laser imaging profiles for the robotic bead removal tools

ERGONOMIC BEAD BREAKER

Servo driven lower bead breaker is automatically positioned as the wheel diameter is entered

BEAD PUSH

Integrated bead pusher aids in mounting the upper bead on any tire with ease. Unique two-position design controls positioning the bead into the drop center

INTELLIGENT WHEEL LIFT


Front-mounted wheel lift with single switch control, effortlessly positions the tire on the turntable. Automatically measures the outside diameter of the tire for accurate positioning on the pedestal when lifted

INTEGRATED TIRE INFLATION SYSTEM

Quick and safe top side bead seating and inflation included



product features & specifications



Rim Protector (Snaps onto rim of wheel)




Reverse-Mount/Clad Wheel Adapter



Bead Pusher



Light-Truck Wheel Kit



EEWH734B

Hofmann monty[™] FA 1000

SPECIFICATIONS

Equipment Specifications

Wheel diameter range: 10" - 30"

Maximum tire diameter: 47"

Maximum wheel width: 17"

Maximum wheel weight: 154 lbs

Work are dimensions (D x W x H): 67" x 47" x 79"

Shipping weight: 2,050 lbs

Air requirements: 110 - 170 PSI

Power requirements: 230V 1Ph 60Hz

*Specifications based on OEM tires

Hofmann is committed to product innovation and improvement. Therefore, specifications listed in this brochure may change without notice. © 2014 Snap-on Incorporated. Hofmann is a registered trademark of Snap-on Equipment GmbH. All Rights Reserved. All other marks are marks of their respective holders.

0/1/ SS31//OF

